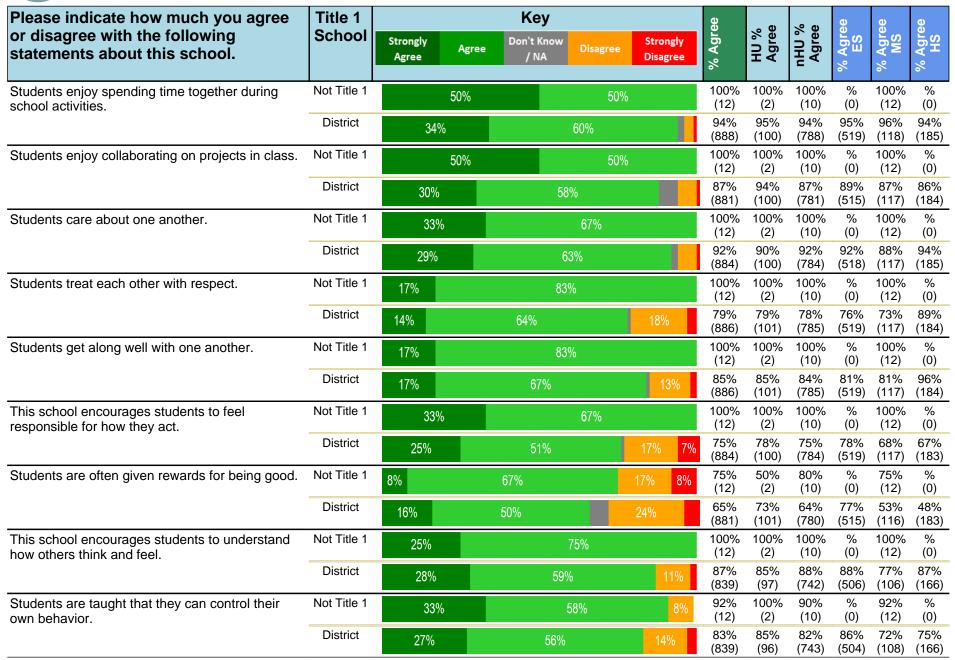
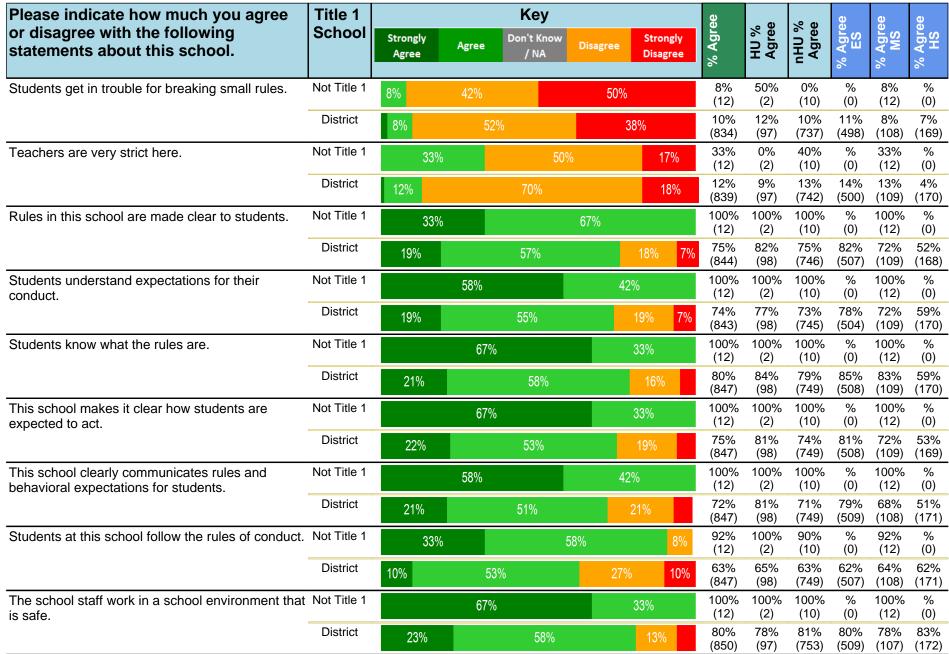


| Please indicate how much you agree  | Title 1     |                            | Key                |          |                      | 90           | - 0           | <b>√</b> 0     | 9             | 9             | e e           |
|---|-------------|----------------------------|--------------------|----------|----------------------|--------------|---------------|----------------|---------------|---------------|---------------|
| or disagree with the following statements about this school.  | School      | Strongly<br>Agree<br>Agree | Don't Know<br>/ NA | Disagree | Strongly<br>Disagree | % Agree      | HU %<br>Agree | nHU %<br>Agree | % Agree<br>ES | % Agree<br>MS | % Agree<br>HS |
| Teachers here make it clear to students that bullying is not tolerated.                               | Not Title 1 | 58%                        |                    | 42       | 2%                   | 100%<br>(12) | 100%<br>(2)   | 100%<br>(10)   | %<br>(0)      | 100%<br>(12)  | %<br>(0)      |
|   | District    | 38%                        |                    | 51%      | 8%                   | 89%<br>(891) | 88%<br>(100)  | 89%<br>(791)   | 89%<br>(522)  | 86%<br>(118)  | 89%<br>(184)  |
| If a student was bullied, he or she would tell one of the teachers or staff at school.                | Not Title 1 | 17%                        | 75%                | )        | 8%                   | 92%<br>(12)  | 50%<br>(2)    | 100%<br>(10)   | %<br>(0)      | 92%<br>(12)   | %<br>(0)      |
|   | District    | 18%                        | 62%                |          | 17%                  | 79%<br>(888) | 80%<br>(99)   | 79%<br>(789)   | 84%<br>(520)  | 70%<br>(118)  | 70%<br>(184)  |
| Students tell teachers when other students are being bullied.   | Not Title 1 | 8%                         | 75%                |          | 17%                  | 83%<br>(12)  | 50%<br>(2)    | 90%<br>(10)    | %<br>(0)      | 83%<br>(12)   | %<br>(0)      |
| ·   | District    | 17%                        | 61%                |          | 18%                  | 77%<br>(883) | 75%<br>(100)  | 78%<br>(783)   | 82%<br>(520)  | 71%<br>(117)  | 67%<br>(180)  |
| If a student tells a teacher that someone is bullying her or him, the teacher will do something       | Not Title 1 | 67                         | <b>"</b> %         |          | 33%                  | 100%<br>(12) | 100%<br>(2)   | 100%<br>(10)   | %<br>(0)      | 100%<br>(12)  | %<br>(0)      |
| to help.  | District    | 36%                        |                    | 56%      |                      | 92%<br>(885) | 91%<br>(100)  | 92%<br>(785)   | 92%<br>(519)  | 91%<br>(117)  | 95%<br>(183)  |
| Students here try to stop bullying when they see it happening.  | Not Title 1 |                            | 92%                |          | 8%                   | 92%<br>(12)  | 100%<br>(2)   | 90%<br>(10)    | %<br>(0)      | 92%<br>(12)   | %<br>(0)      |
|   | District    | 13%                        | 52%                |          | 29%                  | 65%<br>(883) | 57%<br>(100)  | 66%<br>(783)   | 64%<br>(517)  | 60%<br>(118)  | 70%<br>(182)  |
| There is a lot of tension in this school between people of different cultures, races, or ethnicities. | Not Title 1 | 17%                        | 67%                |          | 17%                  | 17%<br>(12)  | 50%<br>(2)    | 10%<br>(10)    | %<br>(0)      | 17%<br>(12)   | %<br>(0)      |
| 1   | District    | 16%                        | 55%                |          | 21%                  | 21%<br>(882) | 23%<br>(100)  | 21%<br>(782)   | 21%<br>(515)  | 29%<br>(117)  | 20%<br>(184)  |
| Students in this school respect each other's differences (e.g., gender, race, culture, sexual         | Not Title 1 |                            | 92%                |          | 8%                   | 92%<br>(12)  | 100%<br>(2)   | 90%<br>(10)    | %<br>(0)      | 92%<br>(12)   | %<br>(0)      |
| orientation).   | District    | 21%                        | 62%                |          | 14%                  | 83%<br>(885) | 83%<br>(99)   | 83%<br>(786)   | 81%<br>(518)  | 79%<br>(116)  | 91%<br>(184)  |
| Adults in this school respect differences in students (e.g., gender, race, culture, sexual            | Not Title 1 | 50%                        |                    | 42%      | 8%                   | 92%<br>(12)  | 50%<br>(2)    | 100%<br>(10)   | %<br>(0)      | 92%<br>(12)   | %<br>(0)      |
| orientation).   | District    | 44%                        |                    | 51%      |                      | 95%<br>(887) | 93%<br>(100)  | 95%<br>(787)   | 94%<br>(519)  | 95%<br>(118)  | 95%<br>(184)  |
| Teachers show that they think it is important for students of different races and cultures at this    | Not Title 1 | 50%                        |                    | 50%      |                      | 100%<br>(12) | 100%          | 100% (10)      | %<br>(0)      | 100%          | %<br>(0)      |
| school to get along with each other.  | District    | 44%                        |                    | 50%      |                      | 94%<br>(886) | 93%<br>(100)  | 95%<br>(786)   | 94%<br>(518)  | 97%<br>(117)  | 94%<br>(185)  |

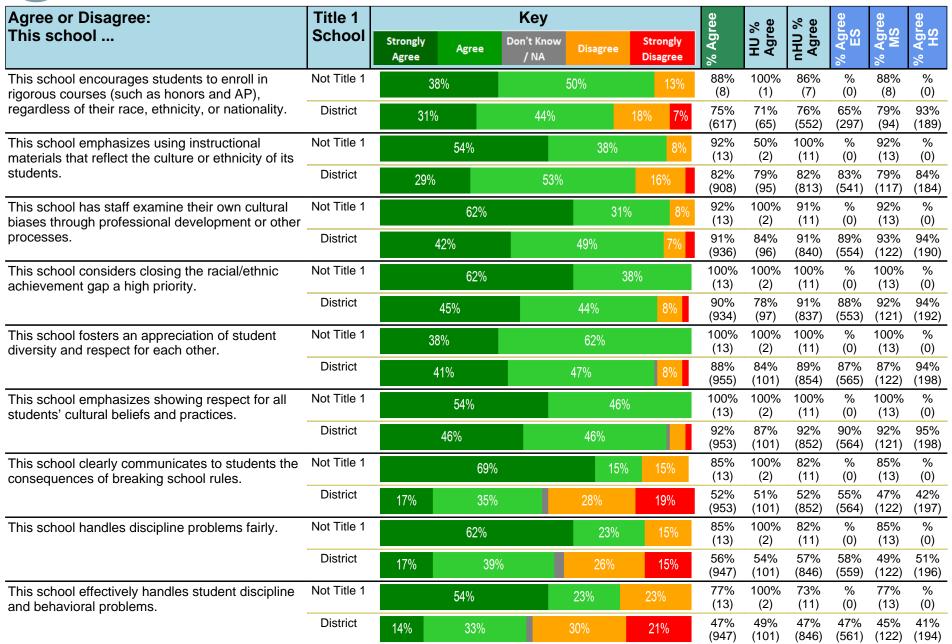


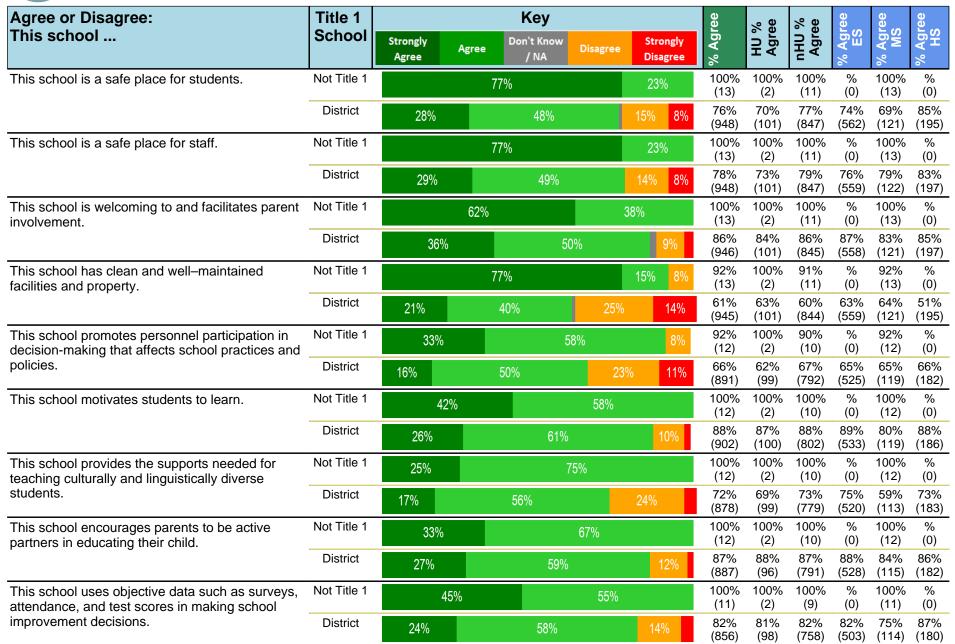
| Please indicate how much you agree                                   | Title 1     |                   | Ke      | y   |         |                      | 90           | - 0           | ~ o            | <b>e</b>      | e e          | 99           |
|--|-------------|-------------------|---------|-----|---------|----------------------|--------------|---------------|----------------|---------------|--------------|--------------|
| or disagree with the following statements about this school.         | School      | Strongly<br>Agree | Don't I | D   | isagree | Strongly<br>Disagree | % Agree      | HU %<br>Agree | nHU %<br>Agree | % Agree<br>ES | % Agre<br>MS | % Agre<br>HS |
| This school help students solve conflicts with one another.          | Not Title 1 | 17%               |         | 83% |         |                      | 100%<br>(12) | 100%<br>(2)   | 100%<br>(10)   | %<br>(0)      | 100%<br>(12) | %<br>(0)     |
|  | District    | 26%               |         | 58% |         | 14%                  | 84%<br>(835) | 81%<br>(95)   | 85%<br>(740)   | 86%<br>(505)  | 80%<br>(105) | 78%<br>(165) |
| This school encourages students to care about how others feel.       | Not Title 1 | 25%               |         | 75% | Ď       |                      | 100%<br>(12) | 100%<br>(2)   | 100%<br>(10)   | %<br>(0)      | 100%<br>(12) | %<br>(0)     |
|  | District    | 30%               |         | 57% |         | 11%                  | 87%<br>(841) | 95%<br>(97)   | 86%<br>(744)   | 87%<br>(506)  | 80%<br>(107) | 88%<br>(167) |
| Teachers go out of their way to help students.                       | Not Title 1 | 42%               |         |     | 58%     |                      | 100%<br>(12) | 100%<br>(2)   | 100%<br>(10)   | %<br>(0)      | 100%<br>(12) | %<br>(0)     |
|  | District    | 43%               |         |     | 52%     |                      | 95%<br>(840) | 93%<br>(98)   | 95%<br>(742)   | 95%<br>(501)  | 94%<br>(109) | 93%<br>(169) |
| Classes challenge students.  | Not Title 1 | 25%               |         | 75% | Ď       |                      | 100%<br>(12) | 100%<br>(2)   | 100%<br>(10)   | %<br>(0)      | 100%<br>(12) | %<br>(0)     |
|  | District    | 25%               |         | 63% |         | 10%                  | 88%<br>(806) | 93%<br>(94)   | 88%<br>(712)   | 89%<br>(481)  | 87%<br>(107) | 90%<br>(162) |
| Adults at this school treat all students with respect.               | Not Title 1 | 50 <sup>0</sup>   | %       |     | 50%     |                      | 100%<br>(12) | 100%<br>(2)   | 100%<br>(10)   | %<br>(0)      | 100%<br>(12) | %<br>(0)     |
| ·  | District    | 29%               |         | 60% |         | 10%                  | 89%<br>(848) | 82%<br>(98)   | 90%<br>(750)   | 89%<br>(506)  | 89%<br>(109) | 88%<br>(172) |
| The school rules are fair.   | Not Title 1 |                   | 58%     |     | 33%     | 8%                   | 92%<br>(12)  | 100%<br>(2)   | 90%<br>(10)    | %<br>(0)      | 92%<br>(12)  | %<br>(0)     |
|  | District    | 31%               |         | 56% |         | 9%                   | 88%<br>(844) | 90%<br>(99)   | 88%<br>(745)   | 89%<br>(506)  | 85%<br>(109) | 85%<br>(169) |
| Students in this school are well-behaved.                            | Not Title 1 | 25%               |         | 67% |         | 8%                   | 92%<br>(12)  | 100%<br>(2)   | 90%<br>(10)    | %<br>(0)      | 92%<br>(12)  | %<br>(0)     |
|  | District    | 15%               | 50%     |     | 25%     | % 10%                | 65%<br>(847) | 69%<br>(99)   | 64%<br>(748)   | 61%<br>(505)  | 65%<br>(109) | 78%<br>(172) |
| The rules in the school are too strict.                              | Not Title 1 | 8%                | 75%     |     |         | 17%                  | 8%<br>(12)   | 0%<br>(2)     | 10%<br>(10)    | %<br>(0)      | 8%<br>(12)   | %<br>(0)     |
|  | District    |                   | 58%     |     |         | 36%                  | 6%<br>(842)  | 9%<br>(98)    | 6%<br>(744)    | 7%<br>(506)   | 4%<br>(108)  | 5%<br>(170)  |
| It is easy for students to get kicked out of class or get suspended. | Not Title 1 |                   | 67%     |     |         | 33%                  | 0%<br>(12)   | 0%<br>(2)     | 0%<br>(10)     | %<br>(0)      | 0%<br>(12)   | %<br>(0)     |
|  | District    |                   | 44%     |     | 49%     |                      | 7%<br>(835)  | 9%<br>(95)    | 7%<br>(740)    | 8%<br>(503)   | 2%<br>(108)  | 7%<br>(169)  |



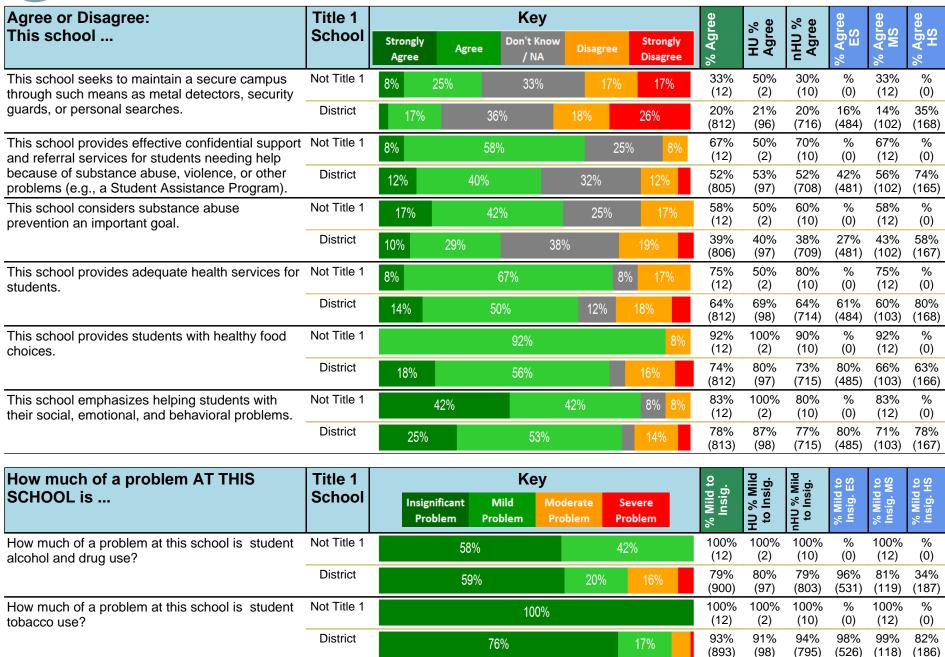
| Please indicate how much you agree  | Title 1     |                   |          | Key             |      |                      | 9e           | - 0           | % e            | e G          | e e          | 96           |
|---|-------------|-------------------|----------|-----------------|------|----------------------|--------------|---------------|----------------|--------------|--------------|--------------|
| or disagree with the following statements about this school.                              | School      | Strongly<br>Agree | Agree Do | on't Know Disag | gree | Strongly<br>Disagree | % Agree      | HU %<br>Agree | nHU %<br>Agree | % Agre<br>ES | % Agre<br>MS | % Agre<br>HS |
| The school staff and administration have a shared vision.                                 | Not Title 1 | 36                | %        | 64%             | 6    |                      | 100%<br>(11) | 100%<br>(1)   | 100%<br>(10)   | %<br>(0)     | 100%<br>(11) | %<br>(0)     |
|   | District    | 17%               | 48%      | )               | 25%  | 10%                  | 65%<br>(831) | 71%<br>(98)   | 64%<br>(733)   | 66%<br>(494) | 60%<br>(106) | 60%<br>(169) |
| Policies and procedures about student conduct are clearly understood by the school staff. | Not Title 1 | 33%               | %        | 67%             |      |                      | 100%<br>(12) | 100%<br>(2)   | 100%<br>(10)   | %<br>(0)     | 100%<br>(12) | %<br>(0)     |
|   | District    | 14%               | 46%      |                 | 28%  | 12%                  | 60%<br>(841) | 61%<br>(98)   | 60%<br>(743)   | 64%<br>(504) | 54%<br>(108) | 48%<br>(171) |
| School administrators consistently enforce rules for student conduct.                     | Not Title 1 |                   | 50%      | 33%             |      | 8% 8%                | 83%<br>(12)  | 100%<br>(2)   | 80%<br>(10)    | %<br>(0)     | 83%<br>(12)  | %<br>(0)     |
|   | District    | 13%               | 39%      | 26%             |      | 22%                  | 52%<br>(831) | 55%<br>(96)   | 51%<br>(735)   | 55%<br>(500) | 45%<br>(106) | 40%<br>(169) |

| Agree or Disagree:  | Title 1     |                   |       | Key                |          |                      | ree          | ° e           | % e            | gree         | ree          | ee            |
|---|-------------|-------------------|-------|--------------------|----------|----------------------|--------------|---------------|----------------|--------------|--------------|---------------|
| This school   | School      | Strongly<br>Agree | Agree | Don't Know<br>/ NA | Disagree | Strongly<br>Disagree | % Agı        | HU %<br>Agree | nHU %<br>Agree | % Agi        | % Agr<br>MS  | % Agree<br>HS |
| This school provides the materials, resources, and training (professional development) needed           | Not Title 1 | 17%               |       | 58%                |          | 17% 8%               | 75%<br>(12)  | 50%<br>(2)    | 80%<br>(10)    | %<br>(0)     | 75%<br>(12)  | %<br>(0)      |
| to work with special education (IEP) students.  | District    | 12%               | 41%   |                    | 36%      | 10%                  | 53%<br>(911) | 56%<br>(93)   | 53%<br>(818)   | 51%<br>(541) | 47%<br>(118) | 58%<br>(183)  |
| This school encourages opportunities for students to decide things like class activities or rules.      | Not Title 1 | 31%               |       |                    | 69%      |                      | 100%<br>(13) | 100%<br>(2)   | 100%<br>(11)   | %<br>(0)     | 100%<br>(13) | %<br>(0)      |
| •   | District    | 23%               |       | 56%                |          | 18%                  | 79%<br>(907) | 86%<br>(91)   | 78%<br>(816)   | 82%<br>(542) | 73%<br>(119) | 77%<br>(185)  |
| This school gives all students equal opportunity to participate in classroom discussions or activities. | Not Title 1 |                   | 67%   |                    |          | 33%                  | 100%<br>(12) | 100%<br>(2)   | 100%<br>(10)   | %<br>(0)     | 100%<br>(12) | %<br>(0)      |
|   | District    | 36%               |       |                    | 56%      |                      | 92%<br>(926) | 90%<br>(98)   | 92%<br>(828)   | 92%<br>(557) | 88%<br>(118) | 91%<br>(186)  |
| This school gives all students equal opportunity to participate in numerous extracurricular and         | Not Title 1 |                   | 50%   |                    | 25%      | 17% 8%               | 75%<br>(12)  | 100%<br>(2)   | 70%<br>(10)    | %<br>(0)     | 75%<br>(12)  | %<br>(0)      |
| enrichment activities.  | District    | 33%               |       | 48%                | )        | 13%                  | 82%<br>(927) | 81%<br>(95)   | 82%<br>(832)   | 80%<br>(554) | 79%<br>(121) | 92%<br>(192)  |
| This school gives students opportunities to "make a difference" by helping other people, the school,    | Not Title 1 | 45                | 5%    | 279                | %        | 18% 9%               | 73%<br>(11)  | 50%<br>(2)    | 78%<br>(9)     | %<br>(0)     | 73%<br>(11)  | %<br>(0)      |
| or the community (e.g., service learning).  | District    | 26%               |       | 46%                |          | 25%                  | 71%<br>(908) | 69%<br>(93)   | 72%<br>(815)   | 66%<br>(538) | 59%<br>(118) | 91%<br>(191)  |





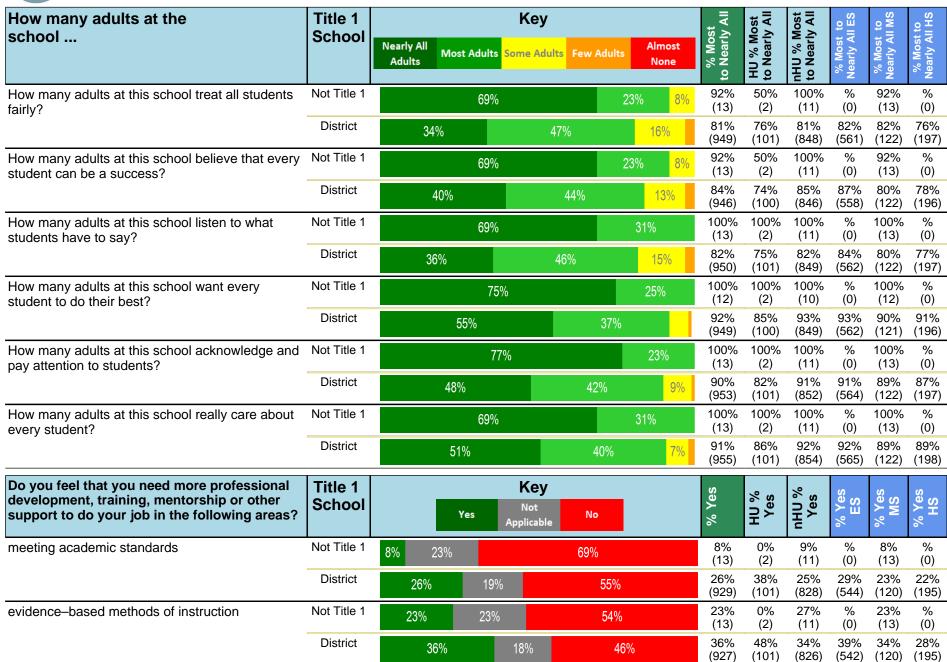
| Agree or Disagree:   | Title 1     |                   | Key                   |          |                      | e e          | % e           | % e.           | 99.           | ee .         | ee           |
|--|-------------|-------------------|-----------------------|----------|----------------------|--------------|---------------|----------------|---------------|--------------|--------------|
| This school  | School      | Strongly<br>Agree | Agree Don't Know / NA | Disagree | Strongly<br>Disagree | % Agree      | HU %<br>Agree | nHU %<br>Agree | % Agree<br>ES | % Agr<br>MS  | % Agr<br>HS  |
| This school takes steps to minimize paper work.  | Not Title 1 | 18%               | 55%                   | 9%       | 18%                  | 73%<br>(11)  | 50%<br>(2)    | 78%<br>(9)     | %<br>(0)      | 73%<br>(11)  | %<br>(0)     |
|  | District    | 12%               | 51%                   | 28%      | 10%                  | 62%<br>(829) | 59%<br>(94)   | 63%<br>(735)   | 64%<br>(486)  | 59%<br>(106) | 60%<br>(177) |
| This school provides adequate benefits (e.g., salary, fringe benefits and retirement options) to | Not Title 1 | 27%               | 45%                   | 189      | % 9%                 | 73%<br>(11)  | 50%<br>(2)    | 78%<br>(9)     | %<br>(0)      | 73%<br>(11)  | %<br>(0)     |
| support my continued employment.   | District    | 14%               | 56%                   | 20%      | 10%                  | 71%<br>(867) | 69%<br>(98)   | 71%<br>(769)   | 71%<br>(509)  | 67%<br>(112) | 72%<br>(181) |
| This school provides relevant training for para educators and educational assistants.            | Not Title 1 | 29%               | 43%                   | 14%      | 14%                  | 71%<br>(7)   | 0%<br>(1)     | 83%<br>(6)     | %<br>(0)      | 71%<br>(7)   | %<br>(0)     |
|  | District    | 7%                | 44%                   | 35%      | 14%                  | 51%<br>(621) | 53%<br>(68)   | 51%<br>(553)   | 49%<br>(399)  | 51%<br>(70)  | 57%<br>(95)  |
| This school provides complete state adopted instructional materials for students with IEPs.      | Not Title 1 | 10%               | 60%                   | 20%      | 10%                  | 70%<br>(10)  | 0%<br>(1)     | 78%<br>(9)     | %<br>(0)      | 70%<br>(10)  | %<br>(0)     |
|  | District    | 8%                | 43%                   | 31%      | 17%                  | 51%<br>(725) | 58%<br>(85)   | 50%<br>(640)   | 50%<br>(422)  | 46%<br>(102) | 55%<br>(146) |
| This school collaborates well with community organizations to help address substance use or      | Not Title 1 | 17%               | 50%                   | 3:       | 3%                   | 67%<br>(12)  | 50%<br>(2)    | 70%<br>(10)    | %<br>(0)      | 67%<br>(12)  | %<br>(0)     |
| other problems among youth.  | District    | 12%               | 37%                   | 35%      | 13%                  | 49%<br>(810) | 58%<br>(96)   | 48%<br>(714)   | 41%<br>(481)  | 51%<br>(103) | 71%<br>(167) |
| This school collaborates well with law enforcement organizations.                                | Not Title 1 | 25%               | 42%                   | 3:       | 3%                   | 67%<br>(12)  | 0%<br>(2)     | 80%<br>(10)    | %<br>(0)      | 67%<br>(12)  | %<br>(0)     |
| omoroomoni organizationor  | District    | 16%               | 50%                   | 27%      | )                    | 66%<br>(813) | 67%<br>(98)   | 66%<br>(715)   | 59%<br>(481)  | 71%<br>(104) | 79%<br>(169) |
| This school has sufficient resources to create a safe campus.                                    | Not Title 1 | 25%               | 42%                   | 25%      | 8%                   | 67%<br>(12)  | 50%<br>(2)    | 70%<br>(10)    | %<br>(0)      | 67%<br>(12)  | %<br>(0)     |
| oalo campao.   | District    | 10%               | 45% 7%                | 28%      | 9%                   | 56%<br>(808) | 53%<br>(97)   | 56%<br>(711)   | 54%<br>(479)  | 54%<br>(104) | 54%<br>(167) |
| This school has sufficient resources to address substance use prevention needs.                  | Not Title 1 | 8%                | 58%                   | 25%      | 8%                   | 67%<br>(12)  | 0%<br>(2)     | 80%<br>(10)    | %<br>(0)      | 67%<br>(12)  | %<br>(0)     |
| cascance and provention house.   | District    | 30%               | 36%                   | 24       | 1%                   | 35%<br>(803) | 41%<br>(97)   | 35%<br>(706)   | 31%<br>(479)  | 47%<br>(102) | 38%<br>(165) |
| This school considers sanctions for student violations of rules and policies on a case-by-case   | Not Title 1 | 17%               | 50%                   | 17%      | 17%                  | 67%<br>(12)  | 100%          | 60% (10)       | %<br>(0)      | 67%<br>(12)  | %<br>(0)     |
| basis with a wide range of options.  | District    | 17%               | 53%                   | 16%      | 11%                  | 69%<br>(805) | 63%<br>(97)   | 70%<br>(708)   | 68%<br>(478)  | 67%<br>(102) | 72%<br>(167) |



| How much of a problem AT THIS   | Title 1     |                          | Key  |                                |     |                     | σ.                     | ъ                       | - 10                   | ~ (0                   | 0.40                   |
|---|-------------|--------------------------|------|--------------------------------|-----|---------------------|------------------------|-------------------------|------------------------|------------------------|------------------------|
| SCHOOL is   | School      | Insignificant<br>Problem | Mild | Moderate Seve<br>Problem Probl |     | % Mild to<br>Insig. | HU % Mild<br>to Insig. | nHU % Mild<br>to Insig. | % Mild to<br>Insig. ES | % Mild to<br>Insig. MS | % Mild to<br>Insig. HS |
| How much of a problem at this school is harassment or bullying among students?              | Not Title 1 | 8% 33%                   |      | 58%                            |     | 42%<br>(12)         | 50%<br>(2)             | 40%<br>(10)             | %<br>(0)               | 42%<br>(12)            | %<br>(0)               |
|   | District    | 10%                      | 6%   | 33%                            | 10% | 57%<br>(911)        | 57%<br>(100)           | 57%<br>(811)            | 56%<br>(537)           | 44%<br>(120)           | 63%<br>(190)           |
| How much of a problem at this school is physical fighting between students?                 | Not Title 1 |                          | 83%  |                                | 17% | 100%<br>(12)        | 100%<br>(2)            | 100%<br>(10)            | %<br>(0)               | 100%<br>(12)           | %<br>(0)               |
|   | District    | 42%                      |      | 36%                            | 17% | 78%<br>(914)        | 76%<br>(99)            | 79%<br>(815)            | 73%<br>(540)           | 82%<br>(120)           | 87%<br>(190)           |
| How much of a problem at this school is disruptive student behavior?                        | Not Title 1 | 27%                      | 27%  | 45%                            |     | 55%<br>(11)         | 0%<br>(1)              | 60%<br>(10)             | %<br>(0)               | 55%<br>(11)            | %<br>(0)               |
| •   | District    | 9% 35%                   |      | 31%                            | 25% | 44%<br>(915)        | 43%<br>(98)            | 44%<br>(817)            | 39%<br>(540)           | 46%<br>(119)           | 54%<br>(191)           |
| How much of a problem at this school is racial/ethnic conflict among students?              | Not Title 1 | 33%                      |      | 58%                            | 8%  | 92%<br>(12)         | 50%<br>(2)             | 100%<br>(10)            | %<br>(0)               | 92%<br>(12)            | %<br>(0)               |
|   | District    | 37%                      |      | 44%                            | 14% | 81%<br>(908)        | 80%<br>(98)            | 82%<br>(810)            | 82%<br>(534)           | 75%<br>(120)           | 84%<br>(189)           |
| How much of a problem at this school is student depression or other mental health problems? | Not Title 1 | 17%                      | 50%  | 25%                            | 8%  | 67%<br>(12)         | 50%<br>(2)             | 70%<br>(10)             | %<br>(0)               | 67%<br>(12)            | %<br>(0)               |
| appropriett of other memar nearth problems.   | District    | 15% 33                   | %    | 32%                            | 20% | 48%<br>(913)        | 59%<br>(99)            | 47%<br>(814)            | 60%<br>(538)           | 43%<br>(120)           | 23%<br>(191)           |
| How much of a problem at this school is lack of respect of staff by students                | Not Title 1 | 58%                      |      | 25%                            | 17% | 83%<br>(12)         | 50%<br>(2)             | 90% (10)                | %<br>(0)               | 83%<br>(12)            | %<br>(0)               |
| respect of claim by students  | District    | 28%                      | 35%  | 21%                            | 16% | 63%<br>(915)        | 61%<br>(99)            | 64%<br>(816)            | 61%<br>(538)           | 60%<br>(120)           | 68%<br>(192)           |
| How much of a problem at this school is cutting classes or being truant?                    | Not Title 1 | 58%                      |      | 42%                            |     | 100%<br>(12)        | 100%                   | 100% (10)               | %<br>(0)               | 100%<br>(12)           | %<br>(0)               |
| oldocoo of boing tradity.   | District    | 43%                      | 2    | 26% 19%                        | 12% | 69%<br>(908)        | 71%<br>(98)            | 68%<br>(810)            | 85%<br>(532)           | 71%<br>(120)           | 24%<br>(192)           |
| How much of a problem at this school is gang-related activity?                              | Not Title 1 |                          | 100% | )                              |     | 100%<br>(12)        | 100%                   | 100% (10)               | %<br>(0)               | 100% (12)              | %<br>(0)               |
| Totaloa adiivity :  | District    |                          | 82%  |                                | 14% | 96%<br>(900)        | 97%<br>(99)            | 96%<br>(801)            | 98%<br>(527)           | 100% (120)             | 92%<br>(189)           |
| How much of a problem at this school is weapons possession?                                 | Not Title 1 |                          | 100% | )                              |     | 100%<br>(12)        | 100%                   | 100% (10)               | %<br>(0)               | 100% (12)              | %<br>(0)               |
| p000e001011:  | District    |                          | 87%  |                                | 12% | 98%<br>(897)        | 98%<br>(99)            | 98%<br>(798)            | 99%<br>(525)           | 99%<br>(120)           | 97%<br>(188)           |

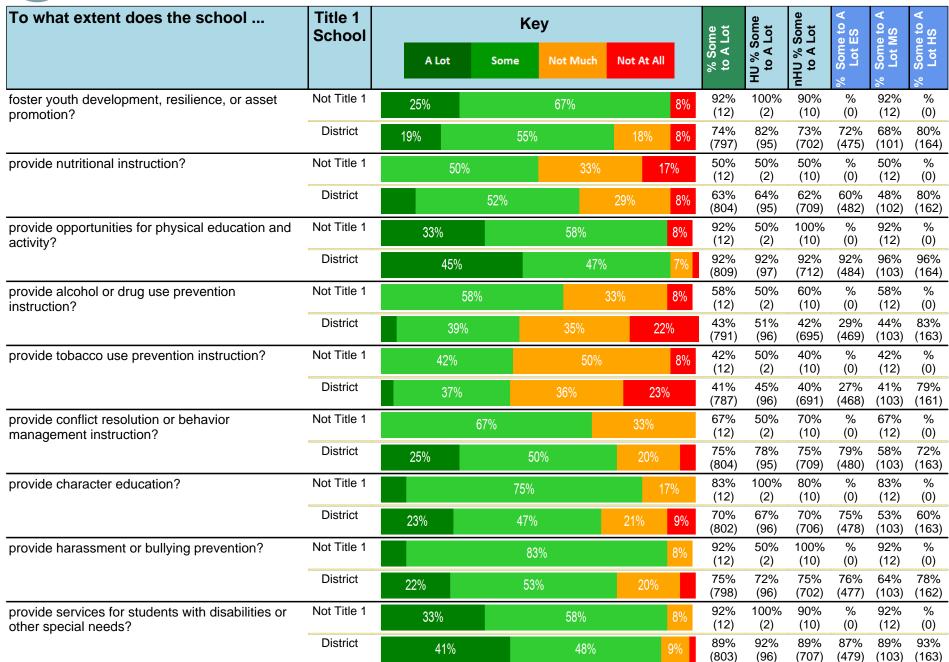
| How much of a problem AT THIS   | Title 1     |                          | Ke              | еу                  |                   | <del>ن</del> 5  | Mild<br>sig. | Mild<br>sig.     | to<br>ES         | to<br>MS         | to<br>HS           |
|---|-------------|--------------------------|-----------------|---------------------|-------------------|-----------------|--------------|------------------|------------------|------------------|--------------------|
| SCHOOL is   | School      | Insignificant<br>Problem | Mild<br>Problem | Moderate<br>Problem | Severe<br>Problem | % Mild<br>Insig | HU % I       | nHU % <br>to Ins | % Mild<br>Insig. | % Mild<br>Insig. | % Mild<br>Insig. F |
| How much of a problem at this school is vandalism (including graffiti)? | Not Title 1 | 42%                      |                 | 33%                 | 25%               | 75%<br>(12)     | 50%<br>(2)   | 80%<br>(10)      | %<br>(0)         | 75%<br>(12)      | %<br>(0)           |
|   | District    | 49%                      |                 | 33%                 | 13%               | 82%<br>(907)    | 80%<br>(99)  | 82%<br>(808)     | 87%<br>(535)     | 72%<br>(120)     |                    |
| How much of a problem at this school is theft?                          | Not Title 1 |                          | 83%             |                     | 8% 8%             | 92%<br>(12)     | 50%<br>(2)   | 100%<br>(10)     | %<br>(0)         | 92%<br>(12)      | %<br>(0)           |
|   | District    | 52%                      |                 | 34%                 | 6 10%             | 86%<br>(906)    | 84%<br>(99)  | 87%<br>(807)     | 89%<br>(533)     | 89%<br>(120)     | 74%<br>(189)       |








| Do you feel that you need more professional development, training, mentorship or other support to do your job in the following areas? | Title 1<br>School | Yes    | Key<br>Not<br>Applicable | No  |     | % Yes        | HU %         | nHU %<br>Yes |              | % Yes<br>MS  | % Yes<br>HS  |
|---|-------------------|--------|--------------------------|-----|-----|--------------|--------------|--------------|--------------|--------------|--------------|
| positive behavioral support and classroom management  | Not Title 1       | 31%    | 15%                      |     | 54% | 31%<br>(13)  | 50%<br>(2)   | 27%<br>(11)  | %<br>(0)     | 31%<br>(13)  | %<br>(0)     |
|   | District          | 41%    | 11%                      |     | 47% | 41%<br>(927) | 43%<br>(100) | 41%<br>(827) | 44%<br>(545) | 39%<br>(119) | 39%<br>(193) |
| working with diverse racial, ethnic, or cultural groups   | Not Title 1       | 38%    | 15%                      |     | 46% | 38%<br>(13)  | 100%<br>(2)  | 27%<br>(11)  | %<br>(0)     | 38%<br>(13)  | %<br>(0)     |
|   | District          | 43%    | 7%                       |     | 49% | 43%<br>(929) | 46%<br>(100) | 43%<br>(829) | 43%<br>(545) | 43%<br>(119) | 45%<br>(195) |
| culturally relevant pedagogy for the school's student population  | Not Title 1       | 31%    | 15%                      |     | 54% | 31%<br>(13)  | 50%<br>(2)   | 27%<br>(11)  | %<br>(0)     | 31%<br>(13)  | %<br>(0)     |
|   | District          | 46%    | 11%                      |     | 43% | 46%<br>(927) | 56%<br>(100) | 44%<br>(827) | 46%<br>(543) | 48%<br>(120) | 45%<br>(195) |
| serving English language learners (ESL)   | Not Title 1       | 8% 23% |                          | 69% |     | 8%<br>(13)   | 0%<br>(2)    | 9%<br>(11)   | %<br>(0)     | 8%<br>(13)   | %<br>(0)     |
|   | District          | 47%    | 13%                      |     | 40% | 47%<br>(925) | 56%<br>(99)  | 46%<br>(826) | 46%<br>(541) | 44%<br>(119) | 53%<br>(195) |
| closing the achievement gap   | Not Title 1       | 23% 15 | 5%                       | 62  | %   | 23%<br>(13)  | 50%<br>(2)   | 18%<br>(11)  | %<br>(0)     | 23%<br>(13)  | %<br>(0)     |
|   | District          | 45%    | 13%                      |     | 42% | 45%<br>(926) | 56%<br>(101) | 43%<br>(825) | 46%<br>(543) | 44%<br>(118) | 43%<br>(195) |
| serving special education (IEP) students  | Not Title 1       | 38%    | 15%                      |     | 46% | 38%<br>(13)  | 100%<br>(2)  | 27%<br>(11)  | %<br>(0)     | 38%<br>(13)  | %<br>(0)     |
|   | District          | 59     | %                        | 11% | 30% | 59%<br>(924) | 71%<br>(97)  | 58%<br>(827) | 62%<br>(542) | 54%<br>(118) | 57%<br>(194) |
| meeting the social, emotional, and developmental needs of youth (e.g., growth mindset)  | Not Title 1       | 54%    | e e                      | 15% | 31% | 54%<br>(13)  | 100%<br>(2)  | 45%<br>(11)  | %<br>(0)     | 54%<br>(13)  | %<br>(0)     |
| ,   | District          | 60     | %                        | 8%  | 31% | 60%<br>(923) | 68%<br>(100) | 60%<br>(823) | 62%<br>(540) | 57%<br>(120) | 60%<br>(193) |
| creating a positive school climate  | Not Title 1       | 31%    | 15%                      |     | 54% | 31%<br>(13)  | 100%<br>(2)  | 18%<br>(11)  | %<br>(0)     | 31%<br>(13)  | %<br>(0)     |
|   | District          | 50%    |                          |     | 44% | 50%<br>(923) | 63%<br>(98)  | 49%<br>(825) | 50%<br>(540) | 51%<br>(119) | 55%<br>(195) |







### Staff Demographics \*Group totals may be less or more than survey total as staff can select multiple answers or choose to not answer

|                  |                |       |       | Race   | / Ethnicity* |                     |       |     | Year | s in Sc | hool   |      |           | Years      | s in Pos   | ition       |            |
|------------------|----------------|-------|-------|--------|--------------|---------------------|-------|-----|------|---------|--------|------|-----------|------------|------------|-------------|------------|
| Total<br>Surveys | School<br>Type | Asian | Black | Latino |              | Pacific<br>Islander | White | <1  | 1-2  | 3 - 5   | 6 - 10 | > 10 | Yrs<br><1 | Yrs<br>1-2 | Yrs<br>3-5 | Yrs<br>6-10 | Yrs<br>>10 |
| 13               | Not Title 1    | 1     | 1     | 0      | 0            | 1                   | 10    | 2   | 4    | 3       | 1      | 3    | 0         | 0          | 3          | 4           | 6          |
| 1176             | District       | 24    | 32    | 60     | 20           | 5                   | 635   | 163 | 219  | 278     | 185    | 253  | 63        | 129        | 196        | 213         | 493        |

|             | School Type Hetero Gay Lesbian Queer Bi/Pan Other Questioning Dec |     |         |       |        |       |             |          |        |      | Gender      | *                |       |
|-------------|---|-----|---------|-------|--------|-------|-------------|----------|--------|------|-------------|------------------|-------|
|             | Hetero  | Gay | Lesbian | Queer | Bi/Pan | Other | Questioning | Declined | Female | Male | Transgender | Fluid/Non-binary | Other |
| Not Title 1 | 8   | 1   | 0       | 0     | 0      | 0     | 0           | 2        | 5      | 6    | 0           | 0                | 0     |
| District    | 569   | 20  | 27      | 19    | 32     | 3     | 2           | 92       | 553    | 182  | 4           | 9                | 7     |

Staff Survey Sellwood

|                |   |                   |    |       |                          | Sta                        | ff Positio | n                               |                    |                     |                  |               |
|----------------|---|-------------------|----|-------|--------------------------|----------------------------|------------|---------------------------------|--------------------|---------------------|------------------|---------------|
| School<br>Type | Teacher <gr 5<="" th=""><th>Teacher<br/>Gr 5 +</th><th></th><th>Admin</th><th>Nurse/<br/>Health<br/>Aide</th><th>Couselor /<br/>Psychologist</th><th></th><th>Paraprof/<br/>Assistant/<br/>Aide</th><th>Other<br/>Certified</th><th>Other<br/>Classified</th><th>Other<br/>Service</th><th>Other<br/>Role</th></gr> | Teacher<br>Gr 5 + |    | Admin | Nurse/<br>Health<br>Aide | Couselor /<br>Psychologist |            | Paraprof/<br>Assistant/<br>Aide | Other<br>Certified | Other<br>Classified | Other<br>Service | Other<br>Role |
| Not Title 1    | 0   | 10                | 1  | 1     | 0                        | 0                          | 0          | 0                               | 0                  | 2                   | 0                | 0             |
| District       | 257   | 363               | 80 | 48    | 0                        | 59                         | 2          | 82                              | 76                 | 138                 | 6                | 56            |

|                | Pro     | vides se     | rvices to | student | s in the | se prograr    | ns*   |         | Works    | in an Imn | nersion Pı | rogram     |       |
|----------------|---------|--------------|-----------|---------|----------|---------------|-------|---------|----------|-----------|------------|------------|-------|
| School<br>Type | Migrant | Indian<br>Ed | Sp Ed     | ELL     | TAG      | None of these | Other | Chinese | Japanese | Russian   | Spanish    | Vietnamese | Other |
| Not Title 1    | 0       | 2            | 10        | 6       | 10       | 3             | 0     |         |          |           |            |            |       |
| District       | 117     | 212          | 758       | 624     | 624      | 193           | 55    | 27      | 9        | 13        | 67         | 5          | 6     |

#### Notes:

This report has five question types with "Agree or Disagree" questions broken out into two separate tables. In the first and second tables, the "% Agree" columns combine "Strongly Agree" and "Agree" responses. In the third table, the "% Mild to Insignificant" column combines "Mild Problem" and "Insignificant Problem" responses. In the fourth table, the "% Most to Nearly All" column combines "Most Adults" and "Nearly All Adults". In the fifth table, the "% Yes" column shows the percentage of respondents that responded "Yes". And, in the sixth table, the "% Some to a Lot" column combines "A Lot" and "Some".

Historically underserved (HU) includes staff who select any of the following races/ethnicities/ancestry: Black, Latino/Hispanic, Native American, or Pacific Islander. Not HU (nHU) includes staff who select any other race/ethnicities/ancestry.

Percentages are found by dividing the number of respondents who answered a particular way by the total number of respondents. Number of respondents can be found within parentheses.